Soho 5

48V DC ON-OFF B75201.008.2416


Data sheet

CODE	B75201.008.2416
SYSTEM POWER CONSUMPTION	7,3W
EFFICACY	87.57lm/W
LIGHT SOURCE	LED
LIGHT SOURCE LIFETIME	L80 (B10) 50.000h
COLOUR TEMPERATURE	3000K Ra>90
LIGHT DISTRIBUTION	adjustable
BEAM ANGLE	14°
POWER SUPPLY	48V DC
ELECTRICAL CONFIGURATION	ON-OFF
DRIVER	integrated included
NOMINAL LUMINOUS FLUX	713lm
LUMEN OUTPUT	613lm
EFFICIENCY	86%
WEIGHT	0,40 Kg
PROTECTION DEGREE	IP20
GLOW WIRE TEST PERFORMANCE	850°
PACKING DIMENSIONS	17,5 x 29,8 x 7,9 cm



Technical drawing

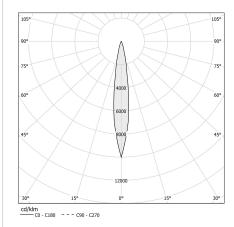
71 mm 2 4/5"



Application



Polar diagram



210 mm

8 ²/7"

36 mm 1 ³/7" 50 1711

Soho 5

Accessories / electrified tracks

XM44501-100 C C EAL 🗵 💿	Electrified track for suspended or ceiling installation for interiors. Structure in extruded aluminium with white or black powder paint. 48V DC low voltage power supply. 15A total electrical load. Fastening, joining and closing accessories to be ordered separately. Length: 1m (39,4")	27 mm 1" 50 mm 1"
xm44501-200 C€ [ff[] 🖉 ๗	Electrified track for suspended or ceiling installation for interiors. Structure in extruded aluminium with white or black powder paint. 48V DC low voltage power supply. 15A total electrical load. Fastening, joining and closing accessories to be ordered separately. Length: 2m (78,7")	27 mm 1"
XM44501-300 C C EAL 🗵 💿	Electrified track for suspended or ceiling installation for interiors. Structure in extruded aluminium with white or black powder paint. 48V DC low voltage power supply. 15A total electrical load. Fastening, joining and closing accessories to be ordered separately. Length: 3m (118,1")	27 mm 1" Umu 22 12 12 12 12 12 12 12 12 12 12 12 12 1
XM44602-100	Electrified track for ceiling or wall built-in installation for interiors. Total built-in structure in plasterboard, in extruded aluminium with black powder paint. 48V DC low voltage power supply. 15A total electrical load. Fastening, joining and closing accessories to be ordered separately. Length: 1m (39,4")	67 mm 2 Vr 7 7 7 7
xm44602-200 C€ [fi] 🖄 🐵	Electrified track for ceiling or wall built-in installation for interiors. Total built-in structure in plasterboard, in extruded aluminium with black powder paint. 48V DC low voltage power supply. 15A total electrical load. Fastening, joining and closing accessories to be ordered separately. Length: 2m (78,7")	OT mm 2 Sty 2 Sty 27 mm 7
xm44602-300 C€ [ff[] 💆 💮	Electrified track for ceiling or wall built-in installation for interiors. Total built-in structure in plasterboard, in extruded aluminium with black powder paint. 48V DC low voltage power supply. 15A total electrical load. Fastening, joining and closing accessories to be ordered separately. Length: 3m (118,1")	67 mm 2 87 2 27 27 27 27 27 7

Soho 5

Accessories / electrified tracks / power supply

YDV.048.075.A01

CE ERE 🗵 🐵

YDV.048.150.A01

LED driver, 150W 48V DC, on/off.

LED driver, 75W 48V DC, on/off.





So min the second secon

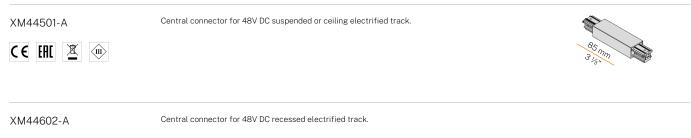
Soho 5

Accessories / electrified tracks / power supply and closing

XM44501-ADX	Right live-end for 48V DC suspended or ceiling electrified track.	
XM44501-ASX CEERE 🗵 🕸	Left live-end for 48V DC suspended or ceiling electrified track.	
хм44602-ADX С Є ЕПП 🗵 🐨	Right live-end for 48V DC recessed electrified track.	55 mm 2/6
XM44602-ASX CEERE 🗵 🐵	Left live-end for 48V DC recessed electrified track.	555 mm

Soho 5

Accessories / electrified tracks / power supply and junction



CE ERE 🗵 💮

Soho 5

Accessories / electrified tracks / closing

XM44501-C	Cover 1000mm (39,4") long for 48V DC electrified track.	
CE FAL 🗵 🖤		
XM44501-E	End cap for 48V DC suspended or ceiling electrified track.	
CE III 🗵 🐵		27 mm 1"
XM44502-C	Cover 1000mm (39,4") long for 48V DC electrified track.	
CE III 🗵 🐵		
XM44602-E	End cap for 48V DC recessed electrified track.	
CEERI 🗵 🐵		

Soho 5

Accessories / electrified tracks / fixing

хм44501-к Се ні 🗵 ា	Ceiling kit for 48V DC electrified track.	
XM44501-S CEEERE X	Suspension kit with 2m (78,7") long steel wire and plate for 48V DC electrified track.	to then 1/25-
XM446-P	Plate for fixing ceiling pendants for 48V DC recessed electrified track.	

Soho 5

Accessories / electrified tracks / junction

XM44501-LE	External "L" joint for 48V DC suspended or ceiling electrified track.
CE IHI 🗵 🖤	
хм44501-LI С Є ЕНГ 🗵 🐵	Internal "L" joint for 48V DC suspended or ceiling electrified track.
XM44501-UE	Straight joint for 48V DC electrified track.
XM44501-UM	Mechanical straight joint for 48V DC electrified track.
xm44502-ue C€ [fi][🗵 🐵	Straight joint for 48V DC electrified track.
XM44502-UM Ce fhi 🗵 🐵	Mechanical straight joint for 48V DC electrified track.